



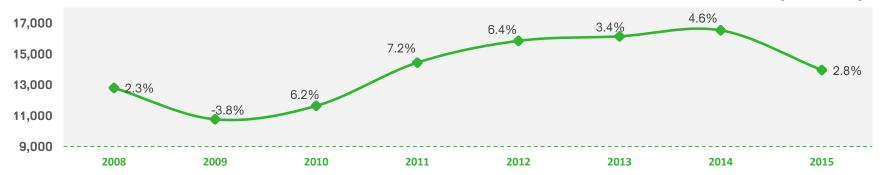
LEADER INSURER IN GEORGIA

June - 2016



Real GDP Y-o-Y Growth Rate (%)

Nominal GDP (US\$ mln)



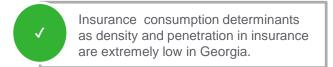
Georgian Economy Statistics	2008	2009	2010	2011	2012	2013	2014	2015
Nominal GDP (US\$ mln)	12,801	10,767	11,637	14,439	15,847	16,140	16,529	13,960
Real GDP Growth (y-o-y; %)	2.3%	-3.8%	6.2%	7.2%	6.4%	3.4%	4.6%	2.8%
GDP per Capita (US\$)	2,921	2,455	2,623	3,231	3,523	3,600	3,681	3,759
CPI (D-o-D)	110	102	107	109	99	100	103	104
FDI (US\$ mln)	1 564.0	658	815	1,117	912	942	1 758.4	1 351.1
Current Account Deficit as % of GDP	-22.1%	-10.6%	-10.3%	-12.7%	-11.7%	-5.7%	-10.6%	-11.8%



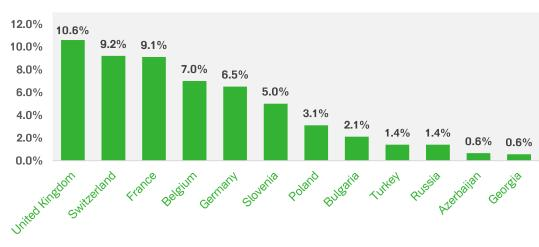
INSURANCE DENSITY AND PENETRATION

INSURANCE PENETRATION

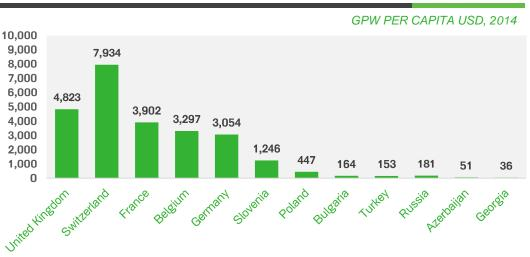
GPW/GDP, 2014



Mandatory MTPL introduction will reveal in significant positive changes of consumption determinants from 2016



INSURANCE DENSITY







25-YEAR HISTORY OF ALDAGI'S EVOLUTION AND SUCCESS

FIRST INSURANCE COMPANY
IN GEORGIA. ALDAGI
MAINTAINS ITS LEADING
POSITION OVER THE YEARS.

BROAD RANGE OF PRODUCTS, INNOVATIVE, NEW OFFERINGS, FROM FINANCIALLY STRONG AND STABLE COMPANY

MANY YEARS OF EXPERIENCE,
BEST INSURANCE DECISIONS,
INDIVIDUALLY TAILORED
OPTIMAL COVERAGE.

MEMBER OF BANK OF
GEORGIA FINANCIAL GROUP,
STABLE PARTNER FOR YOUR
BUSINESS, LISTED ON THE
MAIN MARKET OF THE
LONDON'S STOCK EXCHANGE

1990

Founding of the first private insurance company



1998

Founding of insurance company BCI



2004

Bank of Georgia acquisition of BCI





2006-2007

- BCI acquisition of Aldagi
- Largest merger on the market Aldagi BCI



2014

Company Split into pure P&C Insurance and Healthcare Business



2013

Restyling of Aldagi Brand



2012

Imedi L acquisition by Aldagi BCI



2009

Aldagi BCI is rewarded as the best insurer of the year by Euromoney

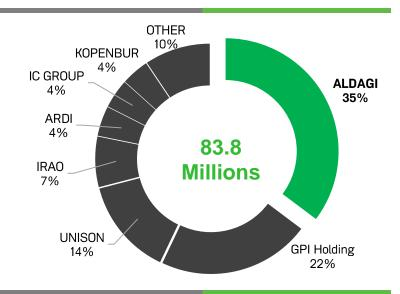


P&C Insurance Market share by GPW (USD)

ALDAGI is the leader on the P&C insurance market with GPW of USD 29.5 million for 2015

35% market share by GPW compared to 22% market share of the nearest competitor GPI Holding.

USD '000	2014	2015	
Aldagi GPW	32,973	29,531	



P&C Insurance Market by GPW (USD)

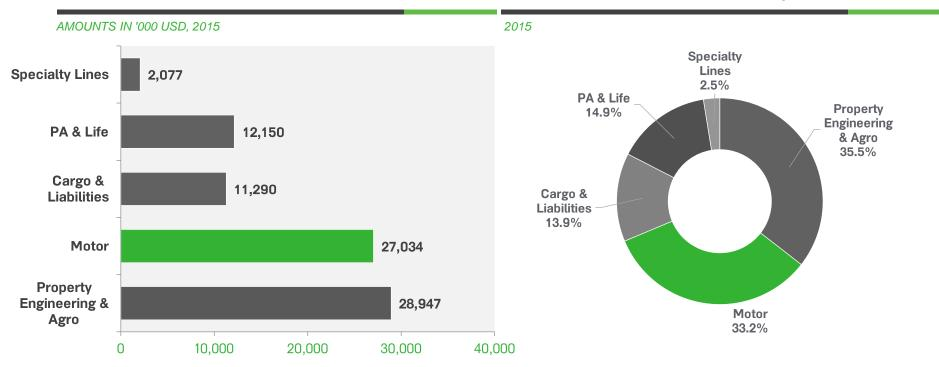






P&C Market GPW

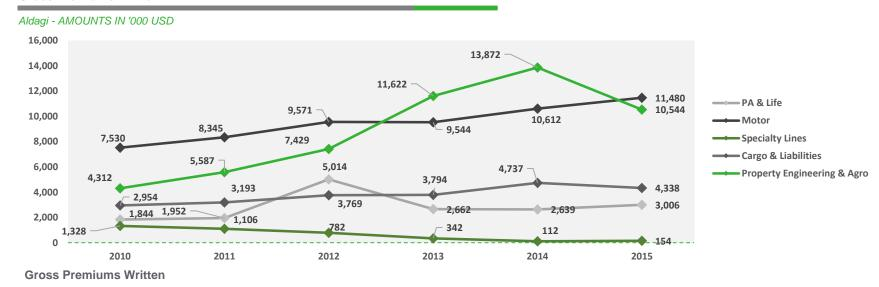
P&C Market Share by Lines



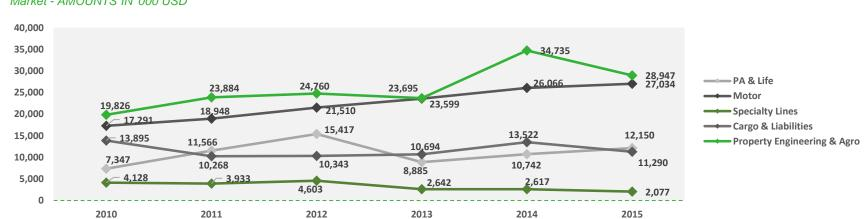


ALDAGI BUSINESS DEVELOPMENT DYNAMICS

INSURANCE MARKET TRENDS BY LINES (2015) Gross Premiums Written



Market - AMOUNTS IN '000 USD

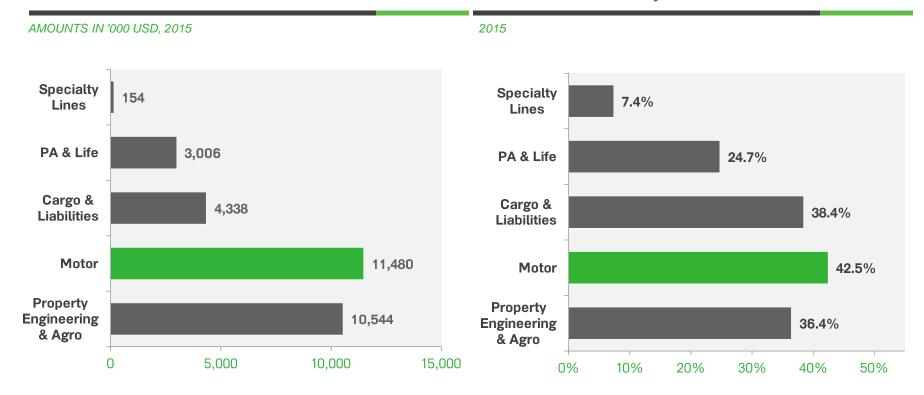






P&C ALDAGI GPW

P&C ALDAGI Shares by Lines







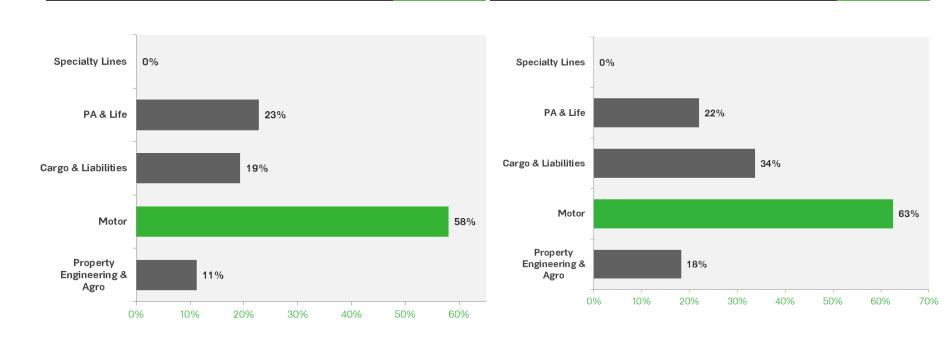
6 months of 2015 (FSA) Amounts in USD	TOTAL MARKET*	ALDAGI	ALDAGI MARKET SHARE
Gross Revenue	139,729,116	28,171,388	20%
Outward Reinsurance Premiums	-36,782,299	-9,695,275	26%
Net Claims	-69,655,241	-8,569,445	12%
Net Commisions	-4,454,941	-1,519,147	34%
Net U/W Result	28,836,635	8,387,521	29%
Assets	217,282,829	46,525,671	21%
Liabilities	175,277,776	33,167,213	19%
Equity	42,005,053	13,358,458	32 %





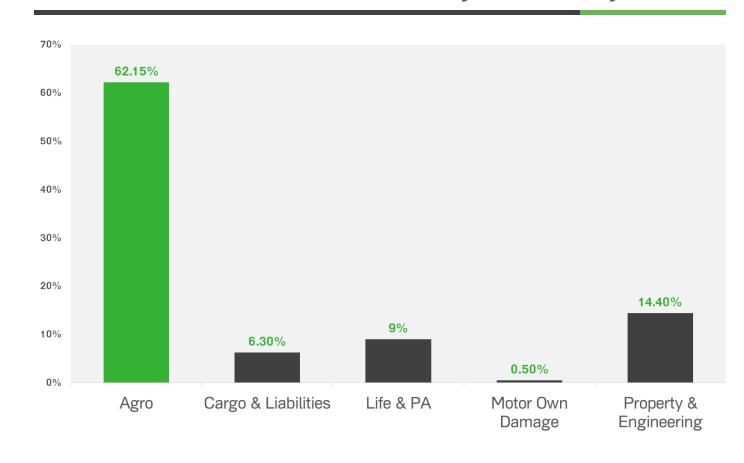
ALDAGI Loss ratio by lines, 2014

ALDAGI Loss ratio by lines, 2015





Reinsurance share in GPW for Treaty Business by Lines





THANK YOU FOR YOUR ATTENTION!

In case of your interest please contact our reinsurance team:

Treaty Placement:

(Ms) Lali Baslandze Reinsurance Manager

Direct Line: +995 32 2 444 999 (ext. 4506)

Mobile: +995 593 74 90 50 lbaslandze@aldagi.ge

Large Facultative Accounts:

(Mr) Shota Svanadze Head of Reinsurance Front Office Division Direct Line: +995 32 2 444 999 (ext. 5507)

Mobile: +995 599 76 76 77 ssvanadze@aldagi.ge

General Issues:

(Mr) Guram Mirzashvili

Director of Department of Underwriting, Reinsurance and Actuarial Research

Direct Line: +995 32 2 444 999 (ext. 5513)

Mobile: +995 577 729911 gmirzashvili@aldagi.ge